
## **EV-HIOP-SB-SCI Installation instructions**

NOTE: This Product has -ve Isolator, which is not compatible with Advanced Mx4000/Pro4.

- 1. Set Address using EV-AD2-EXT Programmer and Universal Addressing lead to connect to the Loop IN Terminals. shown in Fig. 1.
- 2. Make Cable entries and fix base housing to Wall in the orientation shown in Fig 2.

**NOTE:** Take care not to damage the base when drilling cable entries and ensure adequate sealing if IP65 rating is required.



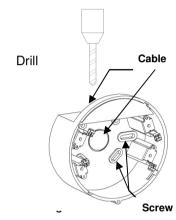
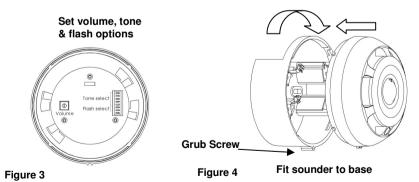


Figure 1

- 3. Connect loop IN & OUT wires to the terminals shown in Fig 1.
- **4.** Set the Volume, Tone & Flash options via Pot & DIP switch shown in Figure 3, in accordance with the setting data on the reverse.



**5.** Fit the Head to the base in a Bayonet motion as shown in Figure 4. Unwind the Grub Screw in the base to Lock the head in place.

**NOTE:** Ensure the Gasket Seal is correctly seated around the product and take care not to trap it when mounting the head.

IIS-EV-HIOP-SB-SCI Issue 9 20/10/2016

**6.** Select tone, flash and volume options (DIL switch & Pot. Adjust). DIL switch settings are shown below – SW1 to SW8.

NOTE: "AP" in Flash/Tones list = Approved Settings. All other Switch settings NOT approved.

**NOTE**: The device requires No Maintenance. Disassembly will void Warranty.

SW1	SW2	SW3	Flash Function (Single Pulse < 0.2s)	EN54-23 Code/Volume
OFF	OFF	OFF	1s - Low Power :	W2.4-5.5 / 73m <sup>3</sup>
OFF	ON	OFF	2s - Low Power : AP	W2.4-5.5 / 73m <sup>3</sup>
OFF	ON	ON	2s - High Power:	W2.4-7.5 / 135m <sup>3</sup>

Tone No.	SW4	SW5	SW6	SW7	SW8	Description	Alert Tone.
1	OFF	OFF	OFF	OFF	OFF	800Hz and 1000Hz alternating (250-250ms)	21
2	OFF	OFF	OFF	OFF	ON	660Hz, Intermittent (1.8s ON – 1.8s OFF)	2
3	OFF	OFF	OFF	ON	OFF	2400 & 2900Hz, Alternating (250ms – 250ms)	22
4	OFF	OFF	OFF	ON	ON	1000Hz Intermittent (0.5s ON / OFF X3, 1s OFF) ISO 8201	18
5	OFF	OFF	ON	OFF	OFF	2400 - 2900Hz Sweep, (7Hz)	22
6	OFF	OFF	ON	OFF	ON	660Hz, Intermittent (0.5s ON – 0.5s OFF)	6
7	OFF	OFF	ON	ON	OFF	1000Hz Intermittent (0.25s ON, 1s OFF )	21
8: <b>AP</b>	OFF	ON	OFF	OFF	OFF	800 - 1000Hz, Sweep, (1Hz)	21
9	OFF	ON	OFF	OFF	ON	660Hz, Continuous	9
10	OFF	ON	OFF	ON	OFF	800 & 1000Hz, Alternating (0.5s - 0.5s)	21
11	OFF	ON	OFF	ON	ON	1400 - 2000Hz, Sweep (10Hz)	11
12	OFF	ON	ON	OFF	OFF	500 -1200Hz, Sweep, (3.5s ON -0.5s OFF)	21
13	OFF	ON	ON	OFF	ON	800 - 1000Hz, Buzz (Sweep at 50Hz)	21
14	OFF	ON	ON	ON	OFF	440Hz (100ms) and 554Hz (400ms), Alternating	21
15	ON	OFF	OFF	OFF	OFF	800 - 1000Hz, Fast Sweep, (7Hz)	21
16	ON	OFF	OFF	OFF	ON	660Hz, Intermittent (6.5s ON – 13s OFF)	16
17	ON	OFF	OFF	ON	OFF	1000Hz, Intermittent (1s ON – 1s OFF)	21
18	ON	OFF	OFF	ON	ON	2900Hz Intermittent (0.5s ON / OFF X3, 1s OFF) ISO 8201	4
19	ON	OFF	ON	OFF	OFF	2400 - 2900Hz, Sweep, (1Hz)	22
20	ON	OFF	ON	OFF	ON	2900Hz Intermittent (150ms ON, 100ms OFF)	21
21	ON	OFF	ON	ON	OFF	1000Hz, Continuous	21
22	ON	ON	OFF	OFF	OFF	2900Hz, Continuous	21
23	ON	ON	OFF	OFF	ON	NO SOUND OUTPUT – MUTE OPTION	1
24	ON	ON	OFF	ON	OFF	2900Hz, Intermittent (1s ON - 1s OFF)	22
25	ON	ON	OFF	ON	ON	800 & 1000Hz, Alternating (0.5s - 0.5s)	22
26: <b>AP</b>	ON	ON	ON	OFF	OFF	1200 - 500Hz, Sweep, (1Hz), DIN tone	21
27	ON	ON	ON	OFF	ON	2400 – 2900Hz, Buzz (Sweep at 50Hz)	22
28	ON	ON	ON	ON	OFF	660Hz, Intermittent (150ms ON – 150ms OFF)	28
29: <b>AP</b>	OFF	OFF	ON	ON	ON	990 - 660Hz, Alternating (0.5s - 0.5s)	6
30	OFF	ON	ON	ON	ON	910 - 685Hz, Alternating (250ms - 250ms)	6
31	ON	OFF	ON	ON	ON	750 - 1000Hz, Alternating (0.5s - 0.5s)	17
32	ON	ON	ON	ON	ON	925 - 628Hz, Alternating (250ms - 250ms)	6

EV-HIOP-SB-SCI - High Output	EN54-3: 2001 - Sounders			
Type B Outdoor Sounder	EN54-17: 2005 - Short Circuit Isolators			
Beacon with Isolator.	EN54-23: 2010 - Visual Alarm Devices			
	For use with Nittan Evolution Protocol Only.			
	Loop Voltage: 24 to 38 V d.c. Quiescent Current: 200μA Alarm Current: 20mA Maximum Power: 400mW Sound output Horizontal 15° to 165°: 76 – 95dB(A)*			
16				
0359	Sound output Vertical 15° to 165°: 76 – 95dB(A)*			
0559	* Tone Dependant			
	Volume control: Up to -15dB adjustment			
	* ONLY Max Volume Approved Ingress Protection Class: IP65			
D.o.P. Number: 00465				
	Technical Data Sheet: TD-EV-HIOP-SB-SCI			
	Nittan Europe Ltd. Tel: +44 (0) 1483 769 555			
	Hipley Street, Fax: +44 (0) 1483 756 686			
	Old Woking, Email: sales@nittan.co.uk			
NITTAN				
NIIAN	Old Woking, Email: sales@nittan.co.uk			